

# ANNUAL QUALITY ASSURANCE REPORT (AQAR) OF IQAC: 2013-14

# BANGABASI EVENING COLLGE

# 19, RAJKUMAR CHAKRABORTY SARANI,

KOLKATA: 700009.



CONTENTS	
TOPIC	PAGE NO.
PART -A	
1. Details of the Institution	3
2. IQAC Composition and Activities	6
Part – B	
3. Criterion – I: Curricular Aspects	8
4. Criterion – II: Teaching, Learning and Evaluation	9
5. Criterion – III: Research, Consultancy and Extension	12
6. Criterion – IV: Infrastructure and Learning Resources	15
7. Criterion – V: Student Support and Progression	18
8. Criterion – VI: Governance, Leadership and Management	21
9. Criterion – VII: Innovations and Best Practices	25
10. Annexure	29



# The Annual Quality Assurance Report (AQAR) of the IQAC

# Part – A

AQAR for the year			2013-2014		
I. Details of the Institution	n				
1.1 Name of the Institution	BAN	IGABA	ASI EVENING COLLEGE		
1.2 Address Line 1	19, F				
Address Line 2	KOLI	KATA -	700009		
City/Town	KOLKATA				
State	WES				
Pin Code	700				
Institution e-mail address	info				
Contact Nos.	033-	2351	0304		
Name of the Head of the Institutio	on:	Prof	. Amalendu Chatterjee		
Tel. No. with STD Code:	033-	2351	0304	]	



Web-link of the AQAR:

www.info@bangabasievening.edu.in

1.6 Accreditation Details

Sl. No.	Cycle	Grade	CGPA	Year of Accreditation	Validity Period
1	1 <sup>st</sup> Cycle	В	2.42	2009	5YEARS
2	2 <sup>nd</sup> Cycle	NA	NA	NA	NA
3	3 <sup>rd</sup> Cycle	NA	NA	NA	NA
4	4 <sup>th</sup> Cycle	NA	NA	NA	NA

1.7 Date of Establishment of IQAC :

DD/MM/YYYY

22/04/2014



1.8 Details of the previous year's AQAR submitted to NAAC after the latest Assessment and Accreditation by NAAC ((for example AQAR 2010-11submitted to NAAC on 12-10-2011)

	AQAR	SUBMITTED ON
	2011-2012	15.10.2015
	2012-2013	15.10.2015
	2013-2014	15.10.2015
	2014-2015	15.10.2015
1.9 Instituti	onal Status	
Univers	sity S	tate V Central Deemed Private
Affiliat	ed College Y	ies v No
Constit	uent College Y	es No V
Autonor	nous college of UGC Y	ies No V
Regulate	ory Agency approved Institut	ion Yes No V
(eg. AIC	TE, BCI, MCI, PCI, NCI)	
Type of I	Institution Co-education	V Men Women
	Urban	V Rural Tribal
Financ	ial Status Grant-in-aid	$\bigvee \qquad \text{UGC } 2(f) \qquad \bigvee \qquad \text{UGC } 12B \qquad \bigvee$
	Grant-in-aid +	Self Financing V Totally Self-financing
1.10 Type o	of Faculty/Programme	
	Arts $\bigvee$ Science $\checkmark$	Commerce V Law PEI (Phys Edu)
Г	EI (Edu) Engineering	Health Science Management



Others (Specify)	. NONE				
1.11 Name of the Affiliating Univ	versity (for the Co	olleges)	UNIVERSITY OF (	CALCUTTA	
1.12 Special status conferred by C	Central/ State Gov	vernment U	GC/CSIR/DST/	DBT/ICMR	etc
Autonomy by State/Central C	ovt. / University	No			
University with Potential for	Excellence	No	UGC-CP	E	No
DST Star Scheme		No	UGC-CE		No
UGC-Special Assistance Prog	gramme	No	DST-FIS	T	No
UGC-Innovative PG program	imes	No	Any othe	r ( <i>Specify</i> )	No
UGC-COP Programmes	and Activit	No	]		
2.1 No. of Teachers		6			
2.2 No. of Administrative/Technie	cal staff	1			
2.3 No. of students		1			
2.4 No. of Management represent	atives	1			
2.5 No. of Alumni		1			



2. 6 No. of any other stakeholder and	
community representatives	1
2.7 No. of Employers/ Industrialists	1
2.8 No. of other External Experts	1
2.9 Total No. of members	13
2.10 No. of IQAC meetings held	4
2.11 No. of meetings with various stakeholders:	No. 6 Faculty 3
Non-Teaching Staff Students 2	Alumni 1 Others 0
2.12 Has IQAC received any funding from UGC du If yes, mention the amount	uring the year? Yes No V
2.13 Seminars and Conferences (only quality relate	d)
(i) No. of Seminars/Conferences/ Workshops/	/Symposia organized by the IQAC
Total Nos. 0 International 0	National 0 State 0 Institution Level 0
(ii) Themes NONE	
2.14 Significant Activities and contributions made	by IQAC

2.15 Plan of Action by IQAC/Outcome



The plan of action chalked out by the IQAC in the beginning of the year towards quality enhancement and the outcome achieved by the end of the year \*

Plan of Action	Achievements
* Attach the Academic Calendar	of the year as Annexure.
2.15 Whether the AQAR was placed in s	tatutory body Yes V No
Management Synd	Any other body $\sqrt{1}$
Provide the details of the acti-	on taken

Part – B

# Criterion – I I. Curricular Aspects

1.1 Details about Academic Programmes

Level of the Programme	Number of existing Programmes	Number of programmes added during the year	Number of self-financing programmes	Number of value added / Career Oriented programmes
PhD	0	0	0	0
PG	0	0	0	0
UG	17	0	0	0
PG Diploma	0	0	0	0
Advanced Diploma	0	0	0	0
Diploma	0	0	0	0
Certificate	0	0	0	0
Others	0	0	0	0
Total	17	0	0	0
Interdisciplinary	0	0	0	0
Innovative	0	0	0	0



1.2 (i) Flexibility of the Curriculum: CBCS/Core/Elective option / Open options (ii) Pattern of programmes:

		Pattern	Number of programmes
		Semester	0
		Trimester	0
		Annual	17
1.3 Feedback from stakeholders* (On all aspects)	Alumr	$\mathbf{v}$ Parents .	$\bigvee  \text{Employers}  \bigvee  \text{Students}  \bigvee$
Mode of feedback :	Online	e Manual ·	Co-operating schools (for PEI)

\*Please provide an analysis of the feedback in the Annexure

1.4 Whether there is any revision/update of regulation or syllabi, if yes, mention their salient aspects.

NO

1.5 Any new Department/Centre introduced during the year. If yes, give details.

NO

# **Criterion – II**

# 2. Teaching, Learning and Evaluation

2.1 Total No. of permanent faculty	Total	Asst. Pr	ofessors	Asso	ociate I	Professors	Pr	ofessors	Oth	ers
	62	12		24			0		26	
2.2 No. of permanent faculty with Ph.I	D. 2	4					1			
2.3 No. of Faculty Positions Recruited (R and Vacant (V) during the year		sst. rofessors	Associa Profess		Profe	essors	Othe	rs	Total	
and vacant (v) during the year	R	V	R	V	R	V	R	V	R	V
	0	13	0	0	0	0	0	0	0	13

0

0

2.4 No. of Guest and Visiting faculty and Temporary faculty

0



2.5 Faculty participation in conferences and symposia:

No. of Faculty	International level	National level	State level
Attended	3	8	2
Presented papers	1	1	1
Resource Persons	0	0	0

2.6 Innovative processes adopted by the institution in Teaching and Learning:

Quizzes, student seminars and debates are organised to encourage students' active participation in curricular activities. Some departments arrange film shows and slide presentations to interest the students. Often group discussions follow these presentations but such discussions are also held independently as well.

Students also participate in workshops to help foster practical applications of their studies. For instance the latest workshop was on the theme of self employment of students.

2.7 Total No. of actual teaching days during this academic year



2.8 Examination/ Evaluation Reforms initiated by the Institution (for example: Open Book Examination, Bar Coding, Double Valuation, Photocopy, Online Multiple Choice Questions)

ns)			

0

Photocopy

- 2.9 No. of faculty members involved in curriculum restructuring/revision/syllabus development as member of Board of Study/Faculty/Curriculum Development workshop
- 2.10 Average percentage of attendance of students

80.15

2.11 Course/Programme wise distribution of pass percentage:

Title of the Programme	Total no. of students		Ι	Division		
0	appeared	Distinction %	I %	II %	III %	Pass %
U.G.	857	-	6.62	49.26	14.72	52.86



2.12 How does IQAC Contribute/Monitor/Evaluate the Teaching & Learning processes:

Student academic progression and performances is evaluated through compiling and analyzing the university examination results of each department. Further students and their parent's feedback taken time to time and action is taken accordingly. Also research and consultancy of the faculty members is encouraged.

## 2.13 Initiatives undertaken towards faculty development

Faculty / Staff Development Programmes	Number of faculty benefitted
Refresher courses	5
UGC – Faculty Improvement Programme	0
HRD programmes	0
Orientation programmes	3
Faculty exchange programme	0
Staff training conducted by the university	0
Staff training conducted by other institutions	0
Summer / Winter schools, Workshops, etc.	0
Others	0

## 2.14 Details of Administrative and Technical staff

Category	Number of Permanent Employees	Number of Vacant Positions	Number of permanent positions filled during the Year	Number of positions filled temporarily
Administrative Staff	38	-	-	-
Technical Staff	8	-	-	-



# **Criterion – III**

# 3. Research, Consultancy and Extension

## 3.1 Initiatives of the IQAC in Sensitizing/Promoting Research Climate in the institution

## 3.2 Details regarding major projects

	Completed	Ongoing	Sanctioned	Submitted
Number	0	0	0	0
Outlay in Rs. Lakhs	0	0	0	0

## 3.3 Details regarding minor projects

	Completed	Ongoing	Sanctioned	Submitted
Number		1		
Outlay in Rs. Lakhs		Rs. 0.22 Lakh		

## 3.4 Details on research publications

	International	National	Others
Peer Review Journals	4	10	0
Non-Peer Review Journals	0	9	0
e-Journals	0	0	0
Conference proceedings	0	0	0

3.5 Details on Impact factor of publications:

Range \_

Average

Nos. in SCOPUS

S | \_

3.6 Research funds sanctioned and received from various funding agencies, industry and other organisations

h-index

Nature of the Project	Duration Year	Name of the funding Agency	Total grant sanctioned	Received
Major projects	-	-	-	-
Minor Projects	2011-13	UGC	22000	-
Interdisciplinary Projects	-	-	-	-
Industry sponsored	-	-	-	-

\_



Projects sponsored by the University/ College	-	-	-	-
Students research projects (other than compulsory by the University)	-	-	-	-
Any other(Specify)	-	-	-	-
Total	-	-	22000	-

3.7 No. of books published	i) With ISBN 1	No. 11	Chapters in I	Edited Bool	<sup>KS</sup> 4		
3.8 No. of University Depa	ii) Without ISB artments receiving	_					
	UGC-SAP 0 DPE 0	CAS	0	ST-FIST 3T Scheme	/funds	0	
3.9 For colleges	Autonomy 0 INSPIRE 0	] CPE [ ] CE [	0	3T Star Sch ny Other (sp	L	0	
3.10 Revenue generated th	rough consultancy	y NA					
3.11 No. of conferences		Level	International	National	State	University	College
organized by the Institu	ution	Number Sponsoring agencies	-	-	-	-	-
3.12 No. of faculty served as experts, chairpersons or resource persons 0							
3.13 No. of collaborations International 0 National 0 Any other 0							
3.14 No. of linkages created during this year 0							
3.15 Total budget for research for current year in lakhs :							
From Funding agency	0 F	rom Manageme	nt of University	//College	0		
Total	0						



3.16 No. of patents received this year

Type of Patent		Number
National	Applied	0
Inational	Granted	0
International	Applied	0
International	Granted	0
Commercialised	Applied	0
Commerciansed	Granted	0

## 3.17 No. of research awards/ recognitions received by faculty and research fellows Of the institute in the year

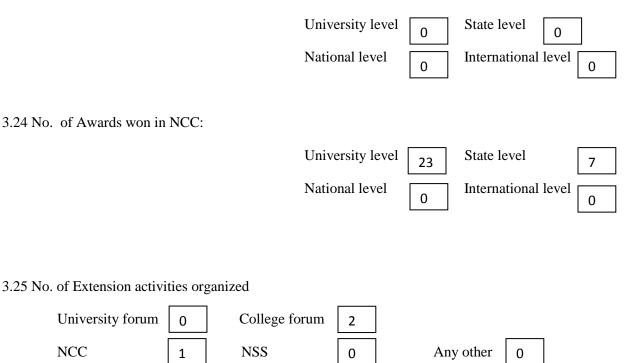
Total	International	National	State	University	Dist	College
0	1	2	0	0	0	0

3.18 No. of faculty from the Institution who are Ph. D. Guides and students registered under them0	
3.19 No. of Ph.D. awarded by faculty from the Inst	itution 0
3.20 No. of Research scholars receiving the Fellow	ships (Newly enrolled + existing ones)
JRF 0 SRF 0	Project Fellows 0 Any other 0
3.21 No. of students Participated in NSS events:	
	University level 0 State level 0
	National level 0 International level 0
3.22 No. of students participated in NCC events:	
	University level 174 State level 15
	National level 9 International level 0



•

## 3.23 No. of Awards won in NSS:



3.26 Major Activities during the year in the sphere of extension activities and Institutional Social Responsibility

Blood Donation camp organized by the students union

# Criterion – IV 4. Infrastructure and Learning Resources

4.1 Details of increase in infrastructure facilities:

Facilities	Existing	Newly created	Source of	Total
			Fund	
Campus area	2428.17	-	-	2428.17
	SQM			SQM
Class rooms	39	-	-	39
Laboratories	09	-	-	09



Seminar Halls	01	-	-	01
No. of important equipments purchased	-	-	-	-
$(\geq 1-0 \text{ lakh})$ during the current year.				
Value of the equipment purchased during	-	-	-	-
the year (Rs. in Lakhs)				
Others	-	-	-	-

## 4.2 Computerization of administration and library

- Student's Data-based Software was introduced
- Online admission system was introduced
- Accounts management software was introduced
- INFLIB NET facility to access books and journals

## 4.3 Library services:

	Existing		Newly added		Total	
	No.	Value	No.	Value	No.	Value
Text Books	17668	-	630	146149	18298	-
Reference Books	-	-	-	-	-	-
e-Books	-	-	-		-	-
Journals	-	-	-	-	-	-
e-Journals	-	-	-	-	-	-
Digital Database	-	-	-	-	-	-
CD & Video	-	-	-	-	-	-
Others (specify)	-	-	-	-	-	-



## 4.4 Technology up gradation (overall)

	Total Computers	Computer Labs	Internet	Browsing Centres	Computer Centres	Office	Depart- ments	Others
Existing	43	22	9	3	Nil	10	8	
Added	10	3	1	0	Nil	5	2	
Total	53	25	10	3	Nil	15	10	

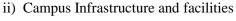
4.5 Computer, Internet access, training to teachers and students and any other programme for technology upgradation (Networking, e-Governance etc.)

- Computer and internet facility for all departments.
- On-line feedback facility.
- Teachers operate gadgets like CDs, Projectors, PPt etc.
- Proper annual maintenance for all Web-based Network.
- Computer Laboratory with Wi-Fi Connection.

## 4.6 Amount spent on maintenance in lakhs :

i) ICT

372812 d facilities 102725 26639 303985 Total : 806161



- iii) Equipments
- iv) Others

\_\_\_\_\_

AQAR 2013-14: Bangabasi Evening College



# Criterion – V 5. Student Support and Progression

5.1 Contribution of IQAC in enhancing awareness about Student Support Services

5.2 Efforts made by the institution for tracking the progression

5.3 (a) Total Number of students

(b) No. of students outside the state

UG	PG	Ph. D.	Othe
3749	-	-	-
141			
0			

(c) No. of internat	ional students
---------------------	----------------

	No	%		No	%
Men	3209	85.60	Women	540	14.40

	Last Year					This Year					
General	SC	S T	OBC	Physically Challenged	Total	General	SC	ST	OBC	Physically Challenged	Total
3524	213	2 1	05	0	3763	3456	272	21	0	0	3749

Demand ratio - Dropout : %



5.4 Details of student support mechanism for coaching for competitive examinations (If any)

Γ	UGC spor	isored e	ntry in service.					
	Coaching SSC/Com		ST/OBC/Minorit	ties/Gen. S	Students –			
1	No. of stud	ents ben	eficiaries	42	2			
5.5 No	. of studen	ts qualif	ied in these exa	minations	3			
NI	ΞT	0	SET/SLET	0	GATE	0	CAT	0
IA	S/IPS etc	0	State PSC	0	UPSC	0	Others	127
5.6 De	tails of stu	dent cou	inselling and ca	reer guida	ince			
L								
	No. of stu	idents be	enefitted	26%				

5.7 Details of campus placement


	On campus		Off Campus
Number of Organizations Visited	Number of Students Participated	Number of Students Placed	Number of Students Placed
-	-	-	-

## 5.8 Details of gender sensitization programmes



5.9 Students Activities

5.9.1 No. of students participated in Sports, Games and other events



	Number of students	Amount
Financial support from institution	45	25560/-
Financial support from government	461	295250/-
Financial support from other sources	0	0
Number of students who received International/ National recognitions	0	0

#### 5.11 Student organised / initiatives Fairs : State/ University level 0 National level International level 0 0 Exhibition: State/ University level National level International level 0 0 0 2



5.12 No. of social initiatives undertaken by the students

5.13 Major grievances of students (if any) redressed: None

## Criterion – VI

## 6. Governance, Leadership and Management

6.1 State the Vision and Mission of the institution

The vision of our college is to energize the human capital of the college by setting new standards for excellence.

Our goal is to produce enlightened citizens who will boldly lead India to her rightful place in the global family

6.2 Does the Institution have a management Information System

- The Principal, the Secretary of the Governing Body, discuss the raised issues in the meetings of the Governing Body with the members therein and thereby conveys the information to the top management.
- The discussion and resolution made in the meetings of Teachers' Council, Nonteaching Association and in the joint meetings of teachers and non-teaching staff are conveyed by the four teacher representatives and two non-teaching representative in the Governing Body.

6.3 Quality improvement strategies adopted by the institution for each of the following:

## 6.3.1 Curriculum Development

No question of curriculum as the college is guided by the norms of the Calcutta University to which the college is affiliated

## 6.3.2 Teaching and Learning

In addition to conventional talk and chalk-board method, LCDs and OHPs are used in teaching.

- Classroom sessions are interactive in nature.
- Internet facility has been made available to all the faculty and students.
- Extra classes are arranged by the faculty for the slow learners



## 6.3.3 Examination and Evaluation

- Project/ assignment based learning and student seminars are promoted.
- Answer scripts of Mid-term exams are shown to the students.

## 6.3.4 Research and Development

- 1. Staff members are motivated to take up UGC Research Projects (Major and Minor) and publish research articles.
- 2. Most of the departments have been equipped with computer and internet facility.
- 3. Encouragement is given to faculty members to attend international/national conferences/symposia/seminars.
- 4. Some teachers have their established linkages with Indian and foreign research institutes and universities.

6.3.5 Library, ICT and physical infrastructure / instrumentation

- 1. Grants are provided to each department for purchasing recent publications of reference books and also research journals.
- 2. The library is also well equipped with required titles and several volumes of text books, , computer hardware and software for conducive learning.



## 6.3.6 Human Resource Management

- The institute takes care of its human resources. Employees are given due importance and their needs are recognized. The service rules are made transparent and they are benefited with PF, Gratuity, GSLI etc.
  - The faculty and staff are entitled with other benefits like Casual Leave, Earned Leave, Medical Leave, Study Leave etc. Salary is credited to the salary account of the employees on the last working day of every month.

## 6.3.7 Faculty and Staff recruitment

Faculty and staff are recruited transparently as per Government norms/rules (recruitment through College Service Commission, W.B)

## 6.3.8 Industry Interaction / Collaboration

There is no such scope for direct Industrial interaction. The students of Commerce Department on account of project work in their curriculum are exposed to a some extent to Industrial interaction.

## 6.3.9 Admission of Students

Steps are being taken by the authority to introduce on-line admission of students. Meanwhile ,students are admitted on the basis of their merit.



Teaching	Teachers- Provident Fund, Group Insurance, salary saving Schemes in L.I.C., T.A. for official work etc.
Non teaching	Non-Teaching Staff- Group Insurance, Provident Fund, Non-teaching Health Welfare Fund (which has been generated through Donation Fund).
Students	Students- Students Health Home, Free Concession for financially needy students, Government Scholarship viz. Minority scholarship, Kanyashree etc. Award,Prize (which has been generated through various donation fund)

6.5 Total corpus fund generated

6.6 Whether annual financial audit has been done

	 L.	
Yes	No	٧

6.7 Whether Academic and Administrative Audit (AAA) have been done? Yes

Nil

Audit Type	External		Internal	
	Yes/No	Agency	Yes/No	Authority
Academic	No	Nil	Yes	Governing Body
Administrative	No	Nil	Yes	Governing Body

6.8 Does the University/ Autonomous College declare results within 30 days?

For UG Programmes

No	V

Yes



• Calcutta University holds and declares results of Under Graduate courses; hence the college has no control over the date of publication of results. The college takes care to publish results of college examinations within due time.

6.9 What efforts are made by the University/ Autonomous College for Examination Reforms?

"Supplementary Examination" has been introduced for executing the policy of "no detention" in Examination.

6.10 What efforts are made by the University to promote autonomy in the affiliated/constituent colleges?

No such initiative is taken.

6.11 Activities and support from the Alumni Association

There is an Alumni Association in the college which has been functioning since 2005-2006 academic session. It does not meet annually in the college premises. But the ex-students have regular contact with the college and give constructive suggestions for the all round development of the college.

6.12 Activities and support from the Parent – Teacher Association

. Parents are consulted as and when necessary as there is no Parent-Teacher Association.

## 6.13 Development programmes for support staff

Computer Training has been provided to the support staff.

6.14 Initiatives taken by the institution to make the campus eco-friendly

**The** college authority has planned to take effective steps for energy conservation, hazardous waste management etc.,as far as practicable.



# 7. Innovations and Best Practices

- 7.1 Innovations introduced during this academic year which have created a positive impact on the functioning of the institution. Give details.
  - Every year, during College Test Examinations, feedback forms on infrastructural facilities and on the lectures of the teaching faculty will be distributed to get the impression of the students.
  - The college authority is planning to set up a Women's Cell which will work both for female students of the college and women in the nearby locality.

- 7.2 Provide the Action Taken Report (ATR) based on the plan of action decided upon at the beginning of the year
  - Computer with internet facilities was planned for all departments and most departments were provided with such facility
  - Conversion of database from online admission to college running software
  - Various cells recommended by UGC anti-ragging, gender harassment, equal opportunity for SC/ST was established
  - Office was Wi-fi enabled
  - Water purification machine was installed for the purpose of safe drinking water
  - Gymnasium was restructured

7.3 Give two Best Practices of the institution (please see the format in the NAAC Self-study Manuals)

- Special Computer Laboratory for Commerce course is completed.
- A room was constructed in the ground for various purposes, particularly, to keep university-papers and other related documents

\*Provide the details in annexure (annexure need to be numbered as i, ii,iii)



7.4 Contribution to environmental awareness / protection

• To generate environmental awareness among the students, the institution has given special emphasis on the course on environmental science for B.A., B.Sc. and B.Com (Pass and Honours) students. Regular classes are taken to complete the course.

• The institution tries to make optimum use of the existing campus facilities and grow green plants and foliage at every available space.

• The college authority regularly lead campaigns to prevent use of polythene and polythene products in the college campus. IQAC prevails upon the college authority to sanction funds for this noble mission.

Yes

7.5 Whether environmental audit was conducted?

|--|

7.6 Any other relevant information the institution wishes to add. (for example SWOT Analysis)

## Strength:

- Highly qualified and dedicated faculty members
- Persevering office staff for smooth functioning of college activities
- Well-behaved and obedient students
- Cordial relationship among 3 wings teaching, non-teaching and students
- Active governing body
- Central and departmental libraries with adequate and updated resources
- Well equipped laboratories

## Weakness:

- There is space crunch as the building is shared by three colleges
- Insufficient rooms for extension of other faculties
- There is no full-fledged Bio-Science wing

## **Opportunities:**

- College is well connected by road as well as railways
- Arrangements for On-line admissionis going on to give the College a bigger opportunity to serve a bigger hinterland.

## **Challenges:**

- Many students are first generation learners, to boost them financially and psychologically
- Developing communication skills in English for students who are comfortable only in vernacular
- Student placement through campus recruitment



## 8. Plans of institution for next year

Academic Plan: The college authority is planning to distribute on-line admission form to students.

## Administrative Plan:

1. Library will be fully computerized and issue-return facilities will be provided on digital environment

2.The Book Bank Facility will be provided for the SC/ST/OBC/Minority/Non-Creamy Layer students.3. Certain Quality Policies will be prepared by the college authority to run the college smoothly and properly, like

- a. Quality Assurance Policy
- b. Anti-Ragging Policy
- c. Anti Harassment Policy
- d. Green Policy
- e. Computer and Data Use Policy
- f. Policy toward Social Commitment
- g. Student Code of Conduct

4. 360 degree Feedback facility will be provided in the college website for the students, faculty and the Principal / Teacher-in-Charge

5.. Alumni Registration Page will be available in the college website.

### Name: Dr. Barnana Bhowmik

Bamana Bhowmik COORDINATOR IQAC BANGABASI EVENING COLLEGE

Signature of the Coordinator, IQAC

Name: Dr. Sanjib Chattopadhyay

Schattopadhy Principal Bangabasi Evening College - 700 009 Kolketa -

Signature of the Chairperson, IQAC



## ANNEXURE I: ACADEMIC CALENDER

MONTH	EVENTS	
JULY	Admission and commencement of classes	
AUGUST	1 <sup>st</sup> Guardian Teacher Meeting	
SEPTEMBER	Post Admission Test/ Unit Test	
OCTOBER	Vacation/Local or Long Field Excursion	
NOVEMBER	Half yearly exams	
DECEMBER	2 <sup>ND</sup> Guardian Teacher Meeting	
JANUARY	Unit Test (1 <sup>st</sup> and 2 <sup>nd</sup> year) /Selection Test 3 <sup>rd</sup> year	
FEBRUARY	Selection Test and Preparatory Classes	
MARCH	3 <sup>rd</sup> Guardian Teacher Meeting	
APRIL	Final Exams ( Part III)	
MAY	Preparatory Classes and Mock Tests	
JUNE	Final Exams (Part I and part II)	